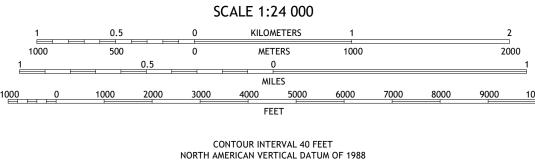
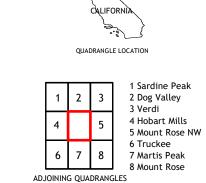


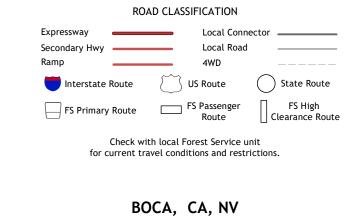
GJ KD

120°W



This map was produced to conform with the National Geospatial Program US Topo Product Standard.





2022