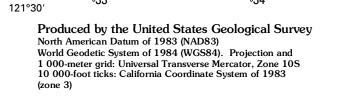



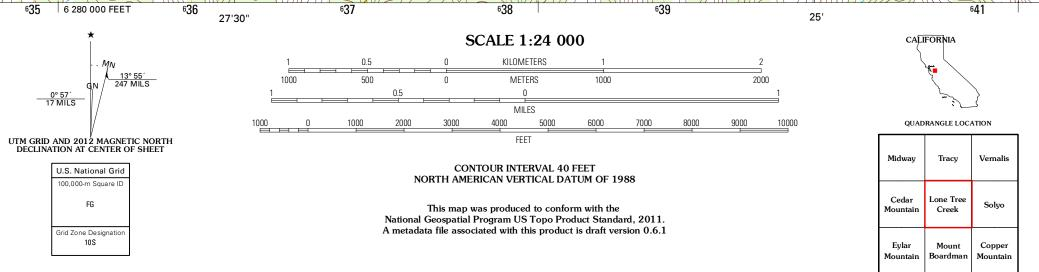
633

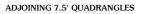
37°30' 121°22'30"



634







ROAD CLASSIFICATION Interstate Route State Route US Route Local Road _ 4WD _____ Ramp State Route US Route Interstate Route

643000mE

642

LONE TREE CREEK, CA

2012