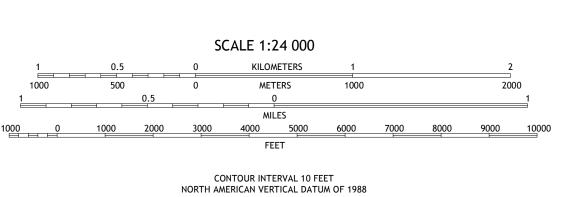
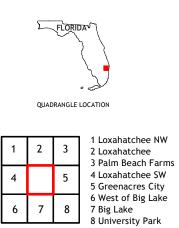


26.5000°

 $\text{-}80.3750^{\circ}$

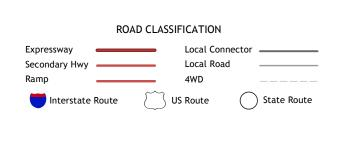




ADJOINING QUADRANGLES

71

72



73

⁵74^{000m}E

-80.2500° 26.5000°