
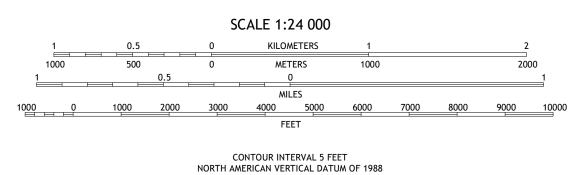


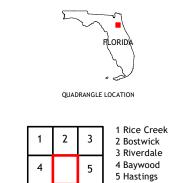
entering private lands.



Grid Zone Designation



This map was produced to conform with the National Geospatial Program US Topo Product Standard.



ADJOINING QUADRANGLES

6 Rodman 7 Satsuma

8 San Mateo



