


⁷28^{000m}E


-102.6250° 30.3750°



17

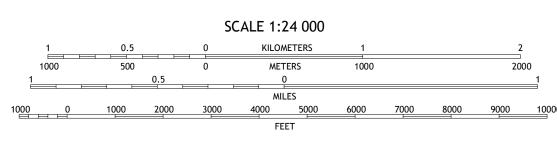
 30.3750°

-102.7500°

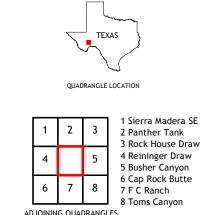


GP

Grid Zone Designation



23



ADJOINING QUADRANGLES

25

24

